ANNEX IV

Periodic disclosure for the financial products referred to in Article 8, paragraphs 1, 2 and 2a, of Regulation (EU) 2019/2088 and Article 6, first paragraph, of Regulation (EU) 2020/852

Product name: Axcel V K/S Legal entity identifier: CVR: 38556134

Environmental and/or social characteristics

Did this financial product have a sustainable investment objective?				
••	Yes	No X No		
	It made sustainable investments with an environmental objective:% in economic activities that qualify as environmentally sustainable under the EU Taxonomy in economic activities that do not qualify as environmentally sustainable under the EU Taxonomy	It promoted Environmental/Social (E/S) characteristics and while it did not have as its objective a sustainable investment, it had a proportion of% of sustainable investments with an environmental objective in economic activities that qualify as environmentally sustainable under the EU Taxonomy with an environmental objective in economic activities that do not qualify as environmentally sustainable under the EU Taxonomy with a social objective		
	It made sustainable investments with a social objective:%	It promoted E/S characteristics, but did not make any sustainable investments		

To what extent were the environmental and/or social characteristics promoted by this financial product met?

Axcel V K/S ("Axcel V" or "the Fund") managed by Axcel Management A/S ("Axcel" or "the Manager") promotes the following environmental and social characteristics for all its portfolio companies:

Improve Environmental, Social & Governance ("ESG") Management: 1.

- Axcel requires all portfolio companies to embed various ESG-related policies and commitments, including: a) Sustainability policy, b) Code of conduct, c) Supplier code of conduct, d) Data privacy policy, e) Whistleblower scheme f) Commitment to the UN Global Compact, g) ESG priorities linked to the UN Sustainable Development Goals
- b. Axcel encourages portfolio companies to implement sustainability-linked loans
- c. All portfolio companies must measure and report on Axcel's identified principal adverse impact indicators ("PAI indicators") and should seek to reduce adverse impacts where possible

2. Mitigate Climate Change:

All portfolio companies must measure and report on their Scope 1-3 emissions, and reduce emissions where possible

Sustainable investment means

an investment in an economic activity

that contributes to an environmental or social objective, provided that the investment does not significantly harm any environmental or social objective and that the investee companies follow good governance practices.

The **EU Taxonomy** is a classification system laid down in Regulation (EU) 2020/852,

establishing a list of environmentally sustainable

economic activities. That Regulation does not include a list of socially sustainable

economic activities.

investments with an

Sustainable

environmental objective might be

aligned with the

Taxonomy or not.

1

 Portfolio companies are encouraged to set Science-Based Targets, with a target of 60% of Axcel's portfolio¹ having set an approved target by 2025, and 100% by 2030

3. Increase Diversity, Equity & Inclusion:

a. Portfolio companies across all funds should ensure at least 40% of new hires to leadership² of the underrepresented gender during the holding period

4. Support People & Culture:

Sustainability

how the

social

indicators measure

environmental or

characteristics

are attained.

promoted by the

financial product

a. Portfolio companies should ensure processes to track and report employee satisfaction, sickness absence and work-related injuries

How did the sustainability indicators perform?

The table below shows Fund V's performance on various sustainability indicators and Axcel's ESG-related targets across its portfolio.

This report is for the reference period 01/01/2024 to 31/12/2024. Due to the timing of reporting on sustainability metrics, the performance on sustainability indicators is shown as per 30/09/2024.

During the reference period, two companies were divested. Performance on sustainability indicators is shown for the Fund both including and excluding the divested companies in columns C and D respectively. Data for the divested companies is from their last reported quarter before divestment. Performance on portfolio-wide ESG targets across all Axcel's Funds (Axcel V, Axcel VI, and Axcel VII) are shown in column E, and excludes divested companies.

The attainment of the environmental and social characteristics promoted by the Fund is measured using the following sustainability indicators (results as of 30/09/2024):

A	В	C	D	E
E/S characteristic	Indicators & Targets	Fund V performance incl. divestments (5 companies)	Fund V performance (3 companies)	Portfolio performance & results of targets (20 companies across all Funds)
ESG Management	Share of companies that have implemented required ESG-related policies and commitments	100%	100%	85%
	Share of companies that have a sustainability-linked loan	20%	33%	25%
	Share of companies measuring and reporting on Scope 1-3 emissions	100%	100%	75%³
Climate Change	Share of portfolio with approved science-based targets (Target: 60% by 2025, 100% by 2030)	76%	100%	46%
Diversity, Equity & Inclusion	Share of companies that have met the target of 40% of additions to leadership being of the underrepresented gender	60%	67%	30%

¹Portfolio coverage is measured as the share of invested capital in companies owned for more than two years.

² Leadership teams are defined as the CEO, direct reports to the CEO (L1), and direct reports to L1 (L2). Only employees who have others reporting to them are included. Additions are defined as persons promoted or hired into the leadership team.

³ Five companies have been owned for less than 18 months and are setting their GHG emissions baselines to be able to report

	Share of additions to leadership have been women across Axcel companies (Target: 40% during holding period)			39%
People &	Share of reporting companies conducting employee satisfaction	80%	100%	80%
Culture	survey	8070	100%	80%

...and compared to previous periods?

E/S characteristic	Indicator	Fund V performance as of 30/09/2024 (3 companies)	2023 ⁴	2022 ⁵
ESG	Share of Axcel V companies that have implemented required ESG-related policies and commitments	100%	100%	100%
Management	Share of Axcel V companies that have a sustainability-linked loan	33%	n.a.	n.a.
Climata Changa	Share of Axcel V companies measuring and reporting on Scope 1-3 emissions	100%	100%	n.a.
Climate Change	Share of Axcel V invested capital with approved science-based targets	100%	69%	23%
Diversity,	Share of Axcel V companies with at least			
Equity &	40% of new hires to leadership of the	67%	33%	50%
Inclusion underrepresented gender				
People & Share of Axcel V companies conducting Culture employee satisfaction survey		100%	n.a.	n.a.

What were the objectives of the sustainable investments that the financial product partially made and how did the sustainable investment contribute to such objectives?

N/A

How did the sustainable investments that the financial product partially made not cause significant harm to any environmental or social sustainable investment objective?

N/A

How were the indicators for adverse impacts on sustainability factors taken into account?

N/A

Were sustainable investments aligned with the OECD Guidelines for Multinational Enterprises and the UN Guiding Principles on Business and Human Rights? Details:

N/A

Principal adverse impacts are the most significant negative impacts of investment decisions on sustainability factors relating to environmental, social and employee matters, respect for human rights, anticorruption and antibribery matters.

⁴ Results from previous periodic reports and therefore representative of the number of companies and length of ownership as per 30 September 2023

⁵ Results from previous periodic reports and therefore representative of the number of companies and length of ownership as per 30 September 2022

The EU Taxonomy sets out a "do not significant harm" principle by which Taxonomyaligned investments should not significantly harm EU Taxonomy objectives and is accompanied by specific Union criteria.

The "do no significant harm" principle applies only to those investments underlying the financial product that take into account the EU criteria for environmentally sustainable economic activities. The investments underlying the remaining portion of this financial product do not take into account the EU criteria for environmentally sustainable economic activities.

Any other sustainable investments must also not significantly harm any environmental or social objectives.



How did this financial product consider principal adverse impacts on sustainability factors?

The Fund considers PAI indicators by collecting data on the indicators as defined and measured in Annex 1 of the Regulatory Technical Standards ("RTS") for the Sustainable Finance Disclosure Regulation ("SFDR"). When screening for future investment options, Axcel incorporates relevant ESG factors in the general evaluation criteria including PAI indicators. Following an acquisition, portfolio companies are introduced to Axcel's five-step sustainability programme and are required to assess their impact on ESG topics and develop action plans. Action plans focus on those impacts that are deemed most relevant taking into account the probability of occurrence and the severity of impacts including their potentially irremediable character. Portfolio companies report on the PAI indicators in Axcel's data management system quarterly.

The Fund considers the 14 mandatory PAI indicators and has additionally selected the indicator 'Share of investments in investee companies without carbon emission reduction initiatives aimed at aligning with the Paris Agreement' from Table 2, and 'Share of investments in entities without policies on the protection of whistleblowers' of Table 3 of Annex I of the RTS.

Axcel reserves the publication of the PAI indicators under Article 11(2) of Regulation (EU) 2019/2088 and consideration hereof for its PAI entity statement published on Axcel's website in the Sustainability section by June 30th 2025.



What were the top investments of this financial product?

The list includes the
investments
constituting the
greatest proportion
of investments of
the financial product
during the reference
period which is:
01/01/2024 -
31/12/2024

Largest investments	Sector	% Assets	Country
GUBI	Consumer	10-30%	Denmark
Phase One	Technology	10-30%	Denmark
Capture One	Technology	10-30%	Denmark
Loopia (exited 23/09/2024)	Technology	10-30%	Denmark
Nissens <i>(exited</i> 01/11/2024)	Business services & technology	10-30%	Denmark
Total		100%	



Asset allocation

describes the share of investments in specific assets.

To comply with the EU Taxonomy, the criteria for fossil gas include limitations on emissions and switching to fully renewable power or low-carbon fuels by the end of 2035. For nuclear energy, the criteria include comprehensive safety and waste management rules.

Enabling activities

directly enable other activities to make a substantial contribution to an environmental objective.

Transitional activities are

activities for which low-carbon alternatives are not yet available and among others have greenhouse gas emission levels corresponding to the best performance.

What was the proportion of sustainability-related investments?

0% - the Fund does not have sustainable investments as its objective.

What was the asset allocation?

100% of investments were aligned with the environmental and social characteristics promoted by the Fund, but 0% qualify as sustainable investments.



#1 Aligned with E/S characteristics includes the investments of the financial product used to attain the environmental or social characteristics promoted by the financial product.

#2 Other includes the remaining investments of the financial product which are neither aligned with the environmental or social characteristics, nor are qualified as sustainable investments.

In which economic sectors were the investments made?

Investment	NACE code
GUBI	G47.5.9 - Retail sale of furniture, lighting equipment and other household articles in specialised stores
Phase One	C26.7.0 - Manufacture of optical instruments and photographic equipment
Capture One	J58.2.9 - Other software publishing
Loopia	J63.1.1 - Data processing, hosting and related activities
Nissens	C28.2.5 - Manufacture of non-domestic cooling and ventilation equipment



To what extent were the sustainable investments with an environmental objective aligned with the EU Taxonomy?

N/A

Did the financial product invest in fossil gas and/or nuclear energy-related activities complying with the EU Taxonomy⁶?




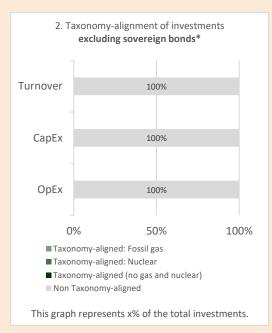
⁶ Fossil gas and/or nuclear related activities will only comply with the EU Taxonomy where they contribute to limiting climate change ("climate change mitigation") and do not significantly harm any EU Taxonomy objective - see explanatory note in the left hand margin. The full criteria for fossil gas and nuclear energy economic activities that comply with the EU Taxonomy are laid down in Commission Delegated Regulation (EU) 2022/1214.

Taxonomy-aligned activities are expressed as a share of:

- turnover reflecting the share of revenue from green activities of investee companies.
- capital expenditure (CapEx) showing the green investments made by investee companies, e.g. for a transition to a green economy.
- operational expenditure (OpEx) reflecting green operational activities of investee companies.

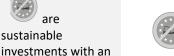
The graphs below show in green the percentage of investments that were aligned with the EU Taxonomy. As there is no appropriate methodology to determine the taxonomy-alignment of sovereign bonds*, the first graph shows the Taxonomy alignment in relation to all the investments of the financial product including sovereign bonds, while the second graph shows the Taxonomy alignment only in relation to the investments of the financial product other than sovereign bonds.





- For the purpose of these graphs, 'sovereign bonds' consist of all sovereign exposures.
- What was the share of investments made in transitional and enabling activities? During the reference period, the proportion of investments in enabling activities was 0% and investments in transitional activities was 0%.
- How did the percentage of investments that were aligned with the EU Taxonomy compare with previous reference periods?

	2024	2023	2022	
Share of Taxonomy-aligned investments	0%	0%	0%	



environmental objective that **do** not take into account the criteria

for environmentally sustainable economic activities under Regulation (EU) 2020/852.



What was the share of sustainable investments with an environmental objective not aligned with the EU Taxonomy?

N/A



What was the share of socially sustainable investments?

N/A



What investments were included under "other", what was their purpose and were there any minimum environmental or social safeguards?

N/A



What actions have been taken to meet the environmental and/or social characteristics during the reference period?

During the reference period, various procedures and processes have been upheld, strengthened or added by the Manager to work towards meeting the environmental and social characteristics of the Fund.

As no new investments were made by the Fund in the reference period, the actions taken have focused on strengthening the portfolio companies' ability to report sustainability-related data in a systematic, timely manner and continuously work to improve the portfolio companies' maturity in terms of ESG matters.

Some of the actions taken by the Manager include:

- Exercising shareholder engagement by prioritizing the Fund's environmental and social characteristics as priorities on Board meetings
- Ongoing dialogue and sparring regarding sustainability matters between the portfolio companies and the Manager, especially Axcel's Head of Sustainability
- Quarterly and annual ESG reporting, including quarterly PAI reporting (except GHG emissions which are reported annually), and quarterly reporting on additional ESG indicators aligned with the targets set by the Fund
- Ensuring all portfolio companies subject to reporting under the Corporate Sustainability Reporting Directive ("CSRD") within the upcoming two years have commenced or have planned to start workstreams to prepare for the reporting requirements
- In addition, Axcel has also internally worked to strengthen its ability to increase its shareholder engagement with the portfolio companies to meet the Fund's E/S characteristics e.g., by increasing the investment team's involvement in ESG matters and strengthening internal ESG competencies with additional hires



How did this financial product perform compared to the reference benchmark?

Not applicable as a reference benchmark has not been defined for this product.

How did the reference benchmark differ from a broad market index?

N/A

How did this financial product perform with regard to the sustainability indicators to determine the alignment of the reference benchmark with the sustainable investment objective?

N/A

- How did this financial product perform compared with the reference benchmark?
 N/A
- How did this financial product perform compared with the broad market index?
 N/A